

## ONLINE BANKING ENROLLMENT STEPS

Welcome to AB&T! 24 hours after you have opened an account at the branch, you will be able to enroll in online banking.

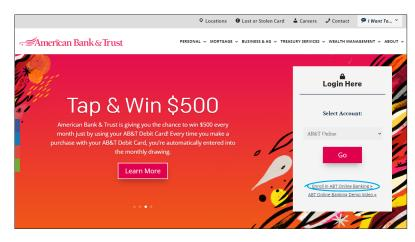
Please utilize a desktop computer as mobile devices are not compatable for the set up process. Once you've enrolled, online access will be available. You will also need your AB&T account number and an email address.

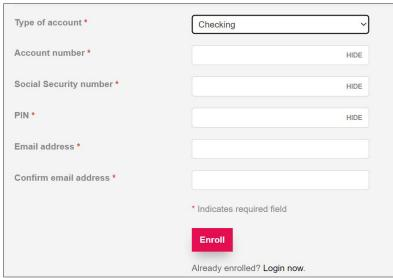
Once you do your initial set up, you can access your account on any platform. While you're logged in to the desktop, be sure to sign up for eStatements and Zelle payments.

- In your prefered browser on your desktop computer, visit ABT.Bank.
- 2. Within the login module, click the link titled **Enroll in ABT Online Banking.**

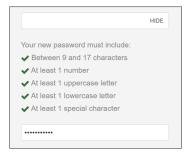


4. Review the Terms and Conditions.





5. Establish your credentials. For security purposes, passwords must be 8-17 characets and a combination of numbers, letters and special characters containing at least 1 UPPERCASE letter, 1 number and 1 special character. A list of requirements will appear with green check marks, when the conditions have been met.



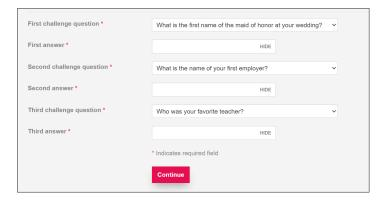


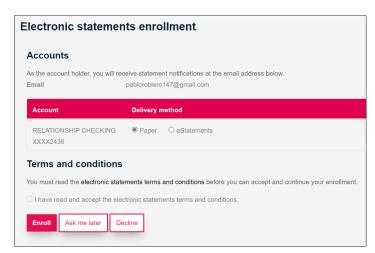
6. Verify your email address.



- 7. Set up your security questions.
- 8. Set up your phone numbers.
  To receive an SMS Text Message, the Moible phone number is required. If you do not have a home numbers, enter your mobile number in both the home and mobile fields.
- 9. Select electronic statement preferences. eStatements saves paper and offers more security to your accounts. Statments can be found on your online account and can opt to receive paper statements at anytime.
- 10. Enroll in mobile banking.

By clicking Enroll, you will be taken to a webpage where you can enter your phone number to receive a text message with the link to the mobile app.





11. Subscribe Zelle and Bill Pay.

When you are logged in on the web page of your desktop, click Bill Payment on the top right navigation bar and walk through the guided steps. Click save and your settings have been updated.

**Note:** Initial set up must be done on a desktop. Once you have subscribed, it will be availabe on your mobile app.



## Call your banker with any questions!

You can also utilize our library of video demos to gain a better understanding of Mobile Banking, Mobile Deposit, Bill Pay with Zelle and much more. Visit abt.bank/education-center/

